

SX1PTZ Series with BOSCH Camera

Explosion Proof PTZ Camera Station

Integrated with 2MP Bosch DINION 6000 Camera Module and 17x Optical Zoom Autofocus Lens



SX1PTZ-W



SX1PTZ-LEDW

Main Features



Marine grade AISI316L Stainless Steel material





Ex II 2 G Ex db op pr IIC T6 Gb / Ex II 2 D Ex tb op pr IIIC T80°C Db



IP 66 / 68



Vandal-proof IK10 ratings



Option for IEEE 802.3bt PoE++ (90Watt)



Bosch 2MP Box Camera DINION IP starlight 6000 HD



17x Optical Zoom Motorized Lens with Autofocus



Option for LED illuminator available



Technical Data

General		
Certification	Ex II 2 G Ex db op pr IIC T6 Gb / Ex II 2 D Ex tb op pr IIIC T80°C Db	
Protection Level	IP 66 / 68, TVS 6000V Lightning Protection, Surge Protection and Voltage Transient Protection	
Operating Temperature	-40°C to 60°C	
Relative Humidity	≤95%	
Mechanical		
Body Material	Stainless steel 316L material	
Sight Glass Material	Window with hardened mineral clear tempered glass	
	Window with Germanium glass (for SX1PTZ-G and SX1PTZ-GL model)	
Pan & Tilt Speed	Variable speed option: 0.1°/s to 45°/s	
Pan & Tilt Movement	Pan: 360° continuously	Tilt: -90° ~ +90°
Overall Dimension (WxHxD)	Please refer to overall dimension drawings of each model.	
Internal Usable Size for Camera Module	Ø95 x 363 mm	
Cable Entries	1 x M25 (optional additional cable entry upon request)	
Weight	Approximate 40KG	
Electrical		
Operating Voltage	AC110-240V (0.5A - 1.10A), 50/60Hz Optional: IEEE 802.3bt PoE++(90W)	
Power Consumption	Max 110W (110V), Max 120W (240V)	
Thermostatically Controlled Heater	T°C on: <10°C, T°C off: >10°C	
Optional		
LED Illumination	Up to 200 meters (for SX1PTZ-LEDW model)	
Built in Fiber Optic Module	Single Mode or Multi Mode (-SM or -MM model, please refer to below ordering info)	
Accessories		
Standard	Sunshield for Camera Housing	
Optional	Wall Bracket, Sunshield for Pan & Tilt Body	



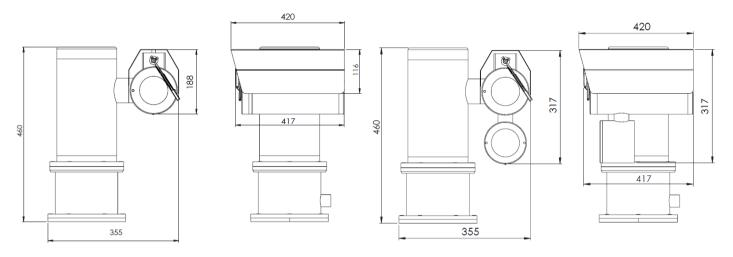
IP Camera/Lens

Camera			
Day/Night	Auto (adjustable switch points), Color, Monochrome		
Shutter Time	Automatic Electronic Shutter (AES); Fixed shutter (1/25[30] to 1/15000) selectable; Default shutter		
Noise Reduction	Intelligent Dynamic Noise Reduction Intelligent Streaming		
Image Settings	Color, Brightness, Sharpness, Contrast, White Balance, Exposure Control, Masking, Text Overlay		
Corridor Mode	Corridor Mode 90°, 180°, 270° rotation		
lmage			
Image Sensor	1/2.8" Progressive CMOS		
Effective Pixels	HxV = 1920x1080 (2MP)		
Pixel Size	4 μm		
Lens	f =7.5 mm (wide) to 127.0 mm (tele), F1.6		
Zoom	17x Optical Zoom with Autofocus		
Min. Illumination	Color: 0.0069Lux	B/W: 0.0008Lux	
Compression Standard			
Video Compression	H.264/MJPEG		
Video Streaming	Multiple configurable streams in H.264 and MJPEG, configurable frame rate and bandwidth. Regions of Interest (ROI)		
Network			
Security	User Authentication/ HTTPS/ IP Filter/ IEEE 802.1x		
Supported Protocols	IPv4, IPv6, UDP, TCP, HTTP, HTTPS, RTP/RTCP, IGMP V2/V3, ICMP, ICMPv6, RTSP, FTP, ARP, DHCP, APIPA (Auto-IP, link local address), NTP (SNTP), SNMP (V1, V3, MIB-II), 802.1x, DNS, DNSv6, DDNS (DynDNS.org, selfHOST.de, noip.com), SMTP, iSCSI, UPnP (SSDP), DiffServ (QoS), LLDP, SOAP, Dropbox™, CHAP, digest authentication		
ONVIF	Profile S/ G/ M/ T conformant		
System Integration			
Analytics	Rule-based alarms and tracking, Line crossing, Enter /leave the field, Follow route Loitering, Idle/removed object, People counting, Crowd density estimation, 3D tracking, Audio detection (if microphone used)		
General			
Storage	Supports up to 32 GB microSDHC / 2 TB microSDXC card. Extreme lifetime and health monitoring support that provides early service indication. Recommended: Industrial microSD cards with health monitoring		

^{*}Analog camera and other camera module options are available upon request.

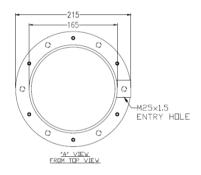
^{*}Thermal camera options are available for G model. Please contact us for the details



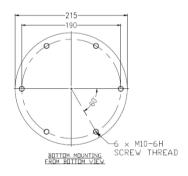


SX1PTZ-W Outline Dimensions

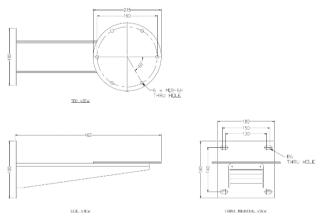
SX1PTZ-LEDW Outline Dimensions



Base View from Top

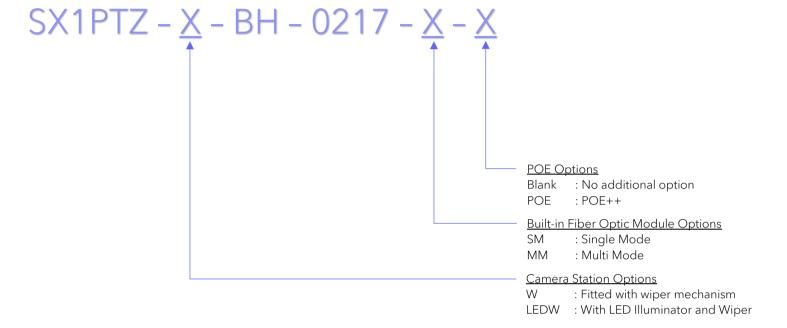


Base View from Bottom for Mounting



WB-SX1PTZ - Wall Bracket Outline Dimensions





Standard Accessories

SCH-SX1PTZ : Sunshield for Camera Housing

Optional Accessories

WB-SX1PTZ : Wall Bracket

SPT-SX1PTZ : Sunshield for Pan & Tilt Body