

## SS1CH-AC-5x8M Series

#### Stainless Steel Weatherproof Fixed Air-Cooled Camera Housing

Integrated with 8MP [4K] 5x Optical Zoom Ventionex VX2-B8Y Analytics Camera Module with optional built-in edge analytics





SS1CH-AC

SS1CH-AC-LED

#### Main Features



Marine grade AISI316L Stainless Steel material



IP 66 / 68



8MP [4K] Resolution 5x optical zoom lens



Options for LED illuminator available



Option for IEEE 802.3at PoE+



Intelligent Video Analytics for Human, Vehicle & Object Detection



(Optional) Advanced Analytics Fire or Smoke Detection



(Optional) Simpnify Unified Intelligent Platform



## Technical Data

General		
Ingress Protection	IP66 / IP67	
Operating Temperature	-40°C to 100°C (require appropriate pressure & temperature of incoming compressed air)	
Mechanical		
Body Material	AISI316L Stainless Steel	
Sight Glass Material	Borosilicate Front Window with Thickness 5 mm	
Overall Dimension (WxHxD)	Please refer to overall dimension drawings of each model.	
Weight	Approximate 20KG	
Internal Usable Size for Camera Module	Ø105 x 250 mm	
Cable Entry	2 x M25	
Electrical		
Operating Voltage	AC110-240V (0.5A - 1.10A), 50/60Hz	
Power Consumption	Max 110W (110V), Max 120W (240V)	
Thermostatically Controlled Heater	T°C on: <10°C, T°C off: >10°C	
Optional		
LED Illumination	Up to 150 meters (for SS1CH-AC-LED model)	
Accessories		
Standard	Swivel Joints	
Optional	Wall Bracket, Air Filter Regulator	



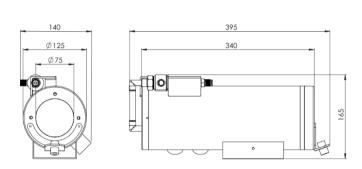
## IP Camera/Lens

Camera	
Image Sensor	1/2.8" CMOS
Signal System	PAL/NTSC
Min. Illumination	Color: 0.003Lux@ (F1.6, ACG ON)
	B/W: 0 Lux with IR
Shutter Time	1s to 1/100000 s
Lens	Motorized 2.7 - 13.5mm, Angle of View: 102.7° ~ 29°
Lens Mount	ф14
Day& Night	Dual IR Cut Filter with Auto Switch
Wide Dynamic Range	120 dB
Image	
Max. Image Resolution	HxV: 3840×2160, 8MP [4K]
Mainstream	PAL: 20fps (3840×2160, 3072×2048), 25fps (2560×1440, 2304×1296, 1920×1080, 1280×720)
	NTSC: 20fps (3840×2160, 3072×2048), 30fps (2560×1440, 2304×1296, 1920×1080, 1280×720)
Substream	PAL: 25fps (704×576, 704×288, 640×480, 352×288)
	NTSC: 30fps (704×480, 704×240, 640×480, 352×240)
3rd Stream	PAL: 25fps (1280×720, 704×576, 704×288, 640×360, 352×288)
ord otream	NTSC: 30fps (1280×720, 704×480, 704×240, 640×360, 352×240)
Image Settings	Saturation, brightness, contrast, sharpness, adjustable by web browser
Image Enhancement	BLC/3D DNR/HLC/Corridor Format
Smart Defog	Yes
ROI	Support 8 fixed region of coding
Privacy Mask	Yes, 8 regions
Picture Overlay	Yes
OSD	16×16, 24×24,32×32, 48×48, 64x64, 96x96, adaptable size, Letters Such as Week, Date, Time, Total 5 Regions
Compression Standard	
Video Compression	S+265/H.265/H.264/M-JPEG
Video Bit Rate	32Kbps~16Mbps
Network	
Protocols	TCP/IP, ICMP, HTTP, HTTPS, DHCP, DNS, DDNS, MULTICAST, UPnP, FTP, IPV4, NTP, RTSP, SMTP, IGMP, QoS, PPPoE
Remote Connection	≤7
System Compatibility	ONVIF (Profile S/T), P2P
Interface	
On-board Storage	MicroSD Card Slot, up to 512GB
Advanced	
Video Analytics	Tripwire, Double Tripwire, Perimeter, Running, Heatmap, Loitering, Object Abandoned, Missing Object, Parking, Crowd  *Support detection and classification of specific target types (people or vehicle) to
Advanced A. Let	remove false alarm caused by animals, leaves etc.
Advanced Analytics	(optional upon request) Fire Detection or Smoke Detection (optional upon request) Simpnify Unified Intelligent Platform Integration, Radar
Intelligent Platform	Tracking Integration

<sup>\*</sup>Analog camera and other camera module options are available upon request.

<sup>\*</sup>Thermal camera options are available for G model. Please contact us for the details

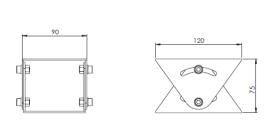
## Outline Dimensions (mm)



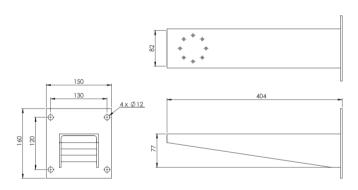
140 Ø 111 Ø 74 90.5

SS1CH-AC Outline Dimensions

SS1CH-AC-LED Outline Dimensions



SJ-SS1CH - Swivel Joints Outline Dimensions



WB-SS1CH - Wall Bracket Outline Dimensions



SS1CH - AC - 
$$X$$
 -  $5x8M$ 

#### Camera Station Options

Blank : Standard Air-Cooled Camera Housing

LED : With LED Illuminator

## Standard Accessories

SJ-SS1CH : Swivel Joints

# **Optional Accessories**

WB-SS1CH : Wall Bracket
AFR : Air Filter Regulator