

## **SX1PTZ-AVI Series**

### **Explosion Proof PTZ Camera Station**

Integrated with Avigilon Camera Module with optional built-in edge analytics



SX1PTZ-W



SX1PTZ-LEDW

#### Main Features



Marine grade AISI316L Stainless Steel material



Ex II 2 G Ex db op pr IIC T6 Gb / Ex II 2 D Ex tb op pr IIIC T80°C Db, IP 66 / 68



Multiple lens options available



Option for LED illuminator available



Option for IEEE 802.3bt PoE++ (90Watt)



Intelligent Video Analytics for Human, Vehicle & Object Detection



(Optional) Advanced Analytics Fire or Smoke Detection



(Optional) Simpnify Unified Intelligent Platform & Radar Tracking Integration



## Technical Data

General					
Certification	Ex II 2 G Ex db op pr IIC T6 Gb / Ex II 2 D Ex tb op pr IIIC T80°C Db				
Protection Level	IP 66 / 68, TVS 6000V Lightning Protection, Surge Protection and Voltage Transient Protection				
Operating Temperature	-40°C to 60°C				
Relative Humidity	≤95%				
Mechanical					
Body Material	Stainless steel 316L material				
Sight Glass Material	Window with hardened mineral clear tempered glass				
	Window with Germanium glass (for SX1PTZ-G and SX1PTZ-GL model)				
Pan & Tilt Speed	Variable speed option: 0.1°/s to 45°/s				
Pan & Tilt Movement	Pan: 360° continuously	Tilt: -90° ~ +90°			
Overall Dimension (WxHxD)	Please refer to overall dimension drawings of each model.				
Weight	Approximate 38KG				
Internal Usable Size for Camera Module	Ø80 x 155 mm				
Wiper Mechanism	Available for all model				
Cable Entries	1 x M25 (optional additional cable entry upon request)				
Electrical					
Operating Voltage	AC110-240V (0.5A - 1.10A), 50/60Hz Optional: IEEE 802.3bt PoE++(90W)				
Power Consumption	Max 110W (110V), Max 120W (240V)				
Thermostatically Controlled Heater	T°C on: <10°C, T°C off: >10°C				
Optional					
LED Illumination	Up to 200 meters (for SX1PTZ-LEDW model)				
Built in Fiber Optic Module	Single Mode or Multi Mode or Dual Mode (-SM or -MM or -DM model, please refer to below ordering info)				
Accessories					
Standard	Sunshield for Camera Housing				
Optional	Wall Bracket, Sunshield for Pan & Tilt Body				



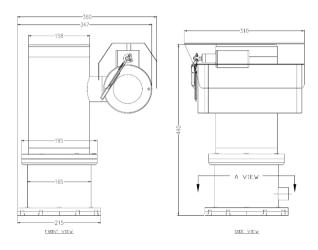
## IP Camera/Lens

	Self-learning Video Analytics Range						
	2MP, 18x Zoom	2MP	4MP (9)	4MP (22)	6MP	8MP [4K]	
Sensor	1/2.8"			1/1.8"			
Focal Length (mm)	4.7 - 84.6	3.3 - 9	3.3 - 9	9 - 22	4.9 - 8	4.9-8	
Focus	F1.6	F1.3	F1.3	F1.6	F1.8		
Effective Pixels (HxV)	(16:9) 1920 x 1080		(16:9) 2560 x 1440 (4:3) 2304 x 1728		(16:9) 3200 x 1800 (3:2) 3027 x 2048	(16:9) 3840 x 2160	
Horizontal Angle of View	(16:9) 4.1° - 60°	(16:9) 34° - 99°	(16:9) (4:3) 34° - 92°	(16:9) 14° – 31° (4:3) 11° – 24°	(16:9) 52° - 92° (3:2) 41° - 73°	(16:9) 52° - 92°	
Max Image Rate	(50 Hz/60 Hz): 25 fps/30 fps		WDR off (50 Hz/60 Hz): 25 fps/30 fps WDR on (50 Hz/60 Hz): 20 fps/20 fps		(50 Hz/60 Hz): 25 fps/30 fps		
Day/Night Control	Automatic, Manual						
Illumination Requirement	Color: 0.039Lux B/W: 0.02Lux	Color: 0.027Lux B/W: 0.014Lux	Color: 0.03Lux B/W: 0.015Lux	Color: 0.058Lux B/W: 0.029Lux	Color: 0.055Lux B/W: 0.028Lux		
Image Compression Method	H.264 HDSM SmartCodec, H.265 HDSM SmartCodec, Motion JPEG						
Protocols	IPv6, IPv4, HTTP, HTTPS, SOAP, DNS, NTP, RTSP, RTCP, RTP, TCP, UDP, IGMP, ICMP, DHCP, Zeroconf, ARP						
Supported Video Analytics Events	Objects in Area, Loitering, Crossing Beam, Object Appears or Enters Area, Object Not Present in Area, Objects Enter Area, Objects Leave Area, Object Stops in Area, Direction Violated, Tamper Detection						
Advanced Analytics	(optional upon request) Fire Detection or Smoke Detection						
Intelligent Platform	(optional upon request) Simpnify Unified Intelligent Platform Integration, Radar Tracking Integration						

<sup>\*</sup>Analog camera and other camera module options are available upon request.

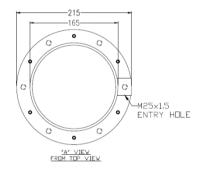
<sup>\*</sup>Thermal camera options are available for G model. Please contact us for the details



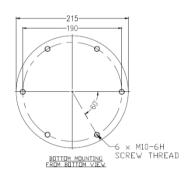


SX1PTZ-W Outline Dimensions

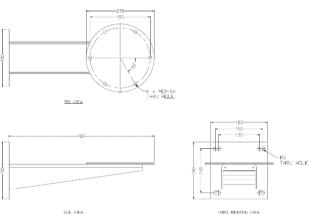
SX1PTZ-LEDW Outline Dimensions



Base View from Top

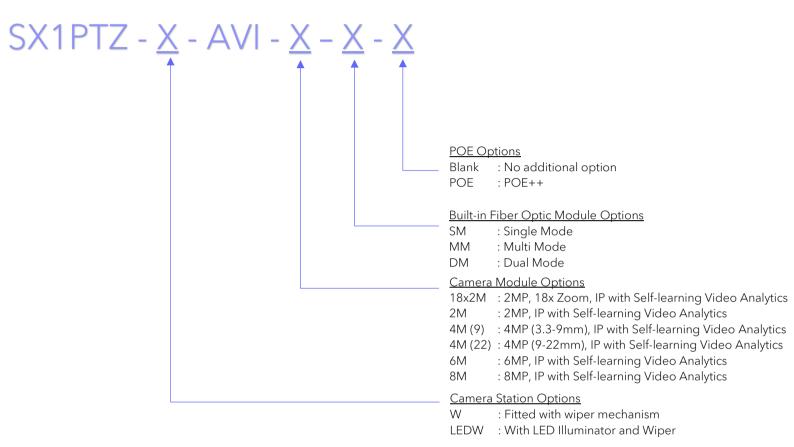


Base View from Bottom for Mounting



WB-SX1PTZ - Wall Bracket Outline Dimensions





# **Standard Accessories**

SCH-SX1PTZ : Sunshield for Camera Housing

# **Optional Accessories**

WB-SX1PTZ : Wall Bracket

SPT-SX1PTZ : Sunshield for Pan & Tilt Body